

5CX200Nd coaxial transducer

KEY FEATURES

- High power handling: 150/40 w AES (LF/HF)
- High sensitivity: 92,5/102 dB (LF/HF)
- Low resonant frequency: 89 Hz
- Extended controlled displacement: Xmax ± 5mm
- Extended mechanical displacement capability: Xdamage ± 16mm
- Designed with MMSS technology for high control, symmetry and linearity
- Demodulating ring for low harmonic distortion
- CONEX spider for higher resistance and consistency
- Waterproof Paper Cone with Santoprene™ surround
- Common Neodymium magnetic system for low weight and mounting depth
- Excellent off-axis response
- 70° conical dispersion

TECHNICAL SPECIFICATIONS

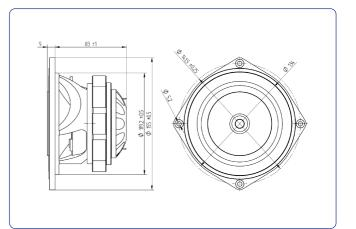
Nominal diameter Rated impedance Minimum impedance	125 mm. 5 in. 8 ohms 6.2ohms
Power capacity*(LF/HF)	150 / 40 w AES
Program power(LF/HF)	300 / 80 w
Sensitivity (LF/HF)	92.5 dB / 102 dB 1W @ 1m @ 2π
Frequency range	60 - 20000 Hz
Recom. enclosure vol.	10 / 20 I 0.35 / 0.7 ft. ³
Voice coil diameter	38.5 mm. 1.5 in.
Magnetic assembly weight	1.2kg. 2.64 lb.
BL factor	8.5 N / A
Moving mass	0.008 kg.
Voice coil length	12 mm
Air gap height	6 mm
X damage (peak to peak)	16 mm

THIELE-SMALL PARAMETERS**

Resonant frequency, fs	89 Hz
D.C. Voice coil resistance, Re	5 ohms
Mechanical Quality Factor, Qms	7.95
Electrical Quality Factor, Qes	0.33
Total Quality Factor, Qts	0.31
Equivalent Air Volume to Cms, Vas	5.11
Mechanical Compliance, Cms	405 µ m / N
Mechanical Resistance, Rms	0.54 kg / s
Efficiency, ηο (%)	1.06
Effective Surface Area, Sd (m ²)	0.0095 m ²
Maximum Displacement, Xmax***	5 mm
Displacement Volume, Vd	48.1 cm ³
Voice Coil Inductance, Le @ 1 kHz	0.09 mH



DIMENSION DRAWINGS



MOUNTING INFORMATION

Overall diameter Bolt circle diameter Baffle cutout diameter:	155 mm. 141.5 mm.	
- Front mount	120 mm.	4.72 in.
- Rear mount	120 mm.	4.72 in.
Overall Depth	94mm.	3.7 in.
Mounting Depth	84mm.	3.3 in.
Volume displaced by driver	0.5 l.	0.02 ft. ³
Net weight	1.85kg.	4.07 lb.
Shipping weight	2.5 kg.	5.5 lb.
Mataa		

Notes:

*The power capacity is determined according to AES2-1984 (r2003) standard.

Program power is defined as the transducer's ability to handle normal music program material.

**T-S parameters are measured after an exercise period using a preconditioning power test. The measurements are carried out with a velocity-current laser transducer and will reflect the long term parameters (once the loudspeaker has been working for a short period of time).

***The Xmax is calculated as (Lvc - Hag)/2 + Hag/3.5, where Lvc is the voice coil length and Hag is the air gap height.



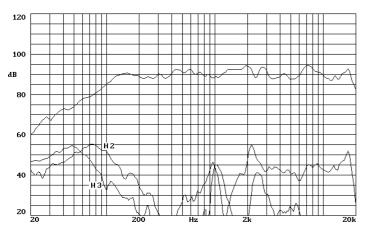
PROFESSIONAL LOUDSPEAKERS

LF/HF DRIVER RESPONSE

5CX200Nd

COAXIAL TRANSDUCER

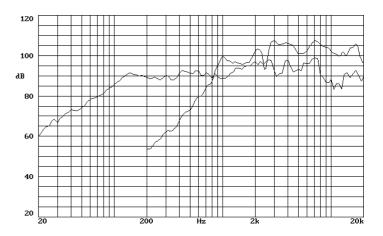
0310



FREQUENCY RESPONSE AND DISTORTION

Note: on axis frequency response measured with loudspeaker standing on infinite baffle in anechoic chamber, 1w @ 1m. Crossover frequency set at 2.8kHz@12dB/oct.

OFF-AXIS FREQUENCY RESPONSE



beyma Jj

Polígono Industrial Moncada II · C/. Pont Sec, 1c · 46113 MONCADA - Valencia (Spain) · Tel. (34) 96 130 13 75 · Fax (34) 96 130 15 07 · http://www.beyma.com · E-mail: beyma@beyma.com ·